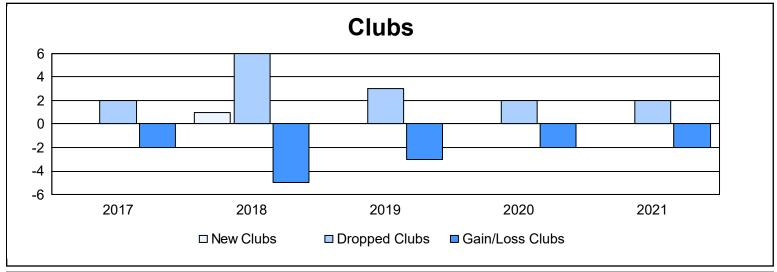
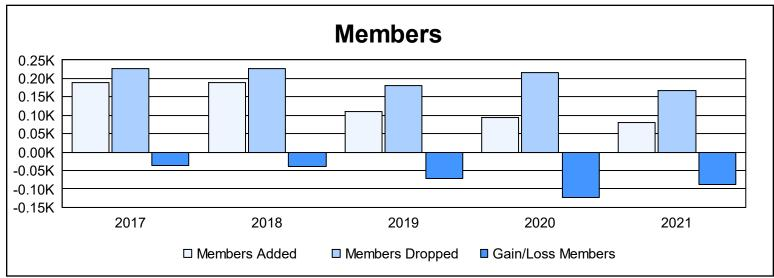
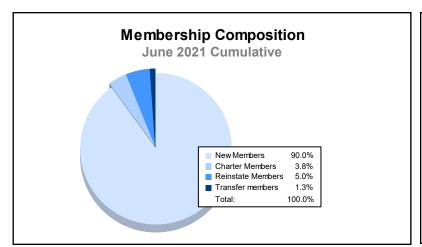
District 332 C

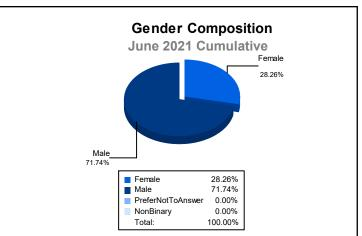
As of June 2021 Cumulative

Year	New Clubs	Dropped Clubs	Gain/ Loss Clubs	New Members	Charter Members	Reinstate Members	Transfer Members	Total Member Added	Total Members Dropped	Gain/ Loss Members
2016-2017	0	2	-2	151	0	4	35	190	227	-37
2017-2018	1	6	-5	125	50	4	11	190	228	-38
2018-2019	0	3	-3	92	0	2	16	110	182	-72
2019-2020	0	2	-2	88	0	0	5	93	215	-122
2020-2021	0	2	-2	72	3	4	1	80	168	-88
Average	0	3	-3	106	11	3	14	133	204	-71









MBR0065 Page 2 of 2 5/10/2022 2:54:36AM